

TABLE BASES

We offer a wide range of both internal and external table bases enabling customers to mix and match bases with table tops to get the look they require. Externally we have a range of cast aluminium in both polished and powder coated finishes and stainless steel.

Providing strength and stability is essential and with our range of Internal Table Bases you get a great base at a great price. Internally we have bases made from cast iron with both powder coated and chromed finishes, cast aluminium in both polished and powder coated finishes and stainless steel.


The types of bases include three branch, four branch, regular and large sizes, rectangular, dining and bar height, all in both classic and contemporary styles.

Please contact the sales office for further information and assistance to ensure that the base you require is suitable for the table top chosen and the environment in which the base is to be used.


- Commercial quality
- In stock for immediate delivery
- Mix and match tops with bases
- Range of sizes



Lunar Table Base Range




Lunar Dining Height



Lunar Bar Height



Lunar Coffee Height





Nolita Base Available in Four Branch, Three Branch, Three Branch Flip Top and Three Branch Coffee Height













StableTable Classic And Extreme Base Range




Available in Dining, Bar and Lounge Coffee Height with either a fixed or flip top mechanism

The range comprises of a number of different bases that are all specifically designed to take different size and shape tabletops.

The Classic range is available in Black, Alu look silver and a range of other RAL Colours on request.









StableTable Nouveau Base Range







Available in Dining, Bar and Lounge Coffee Height with either a fixed or flip top mechanism

The Nouveau range comprises of a number of different bases that are all specifically designed to take different size and shape tabletops.


The Nouveau range is available in Black, White, Mint Green, Racing Green, Gun Metal, Bordeaux and Hot Dipped Galvanised

















Truro Base


Galvanised Gabion Basket Base available in stool / bench, dining and bar / poseur height





Available in Four Branch, Three Branch, Three Branch Flip Top and Three Branch Coffee Height





TB9



Available in Four Branch Dining, , Rectangular Dining and Bar Height



Available in Four Branch Dining, Rectangular Dining and Bar Height





TB10



Droitwich Base Range

Available in 60, 70 and 80cm Square and 120x80cm Rectangular in dining height.
60, 70 and 80cm Square in bar height. All finished in Black

Available in Aluminium for exterior use and powder coated steel for internal use











Arki BaseAvailable in Four Branch, Three Branch, Rectangular and Bar / Poseur Height









Bistro BaseAvailable in Four Branch and Three Branch in both Dining and Bar / Poseur Height










Southwold Base



Ullington BaseAvailable in Coffee, Dining and Bar Height





Hanbury Base
Suitable for a top up to 100cm Square or 120cm Round



Floor Fixed Base Range
Available in Black or Stainless Steel in both Dining and Bar heights

TB13



Double Cross Base
Available in Standard Dining, Large Dining and Bench Height



Hula Base



Trapezium BaseAvailable in Standard Dining, Large Dining and Bench Height



Axle Base
Available in Standard Dining, Large Dining and Bench Height



Marston Base Range

Stainless Steel Base Range comprising: -Regular Dining Round, Large Dining Round, Regular Dining Square, Large Dining Square, Rectangular Dining and Round Bar Height



Inox Base - Corten Steel Shown In Dining Height

Inox Base - Antique Brass
Shown In Coffee Height

Inox Base - Antique Copper
Shown In Bar Height



Fulbrook Base Range

Powder Coated Cast Iron Base Range comprising: Regular Dining Round, Large Dining Round, XL Dining Round, Regular Dining Square, Large Dining Square, Rectangular Dining and Round Bar Height



Roscoff Base Range

Available in Small, Medium, Large and Rectangular in three heights - Dining, Coffee and Bar Suitable for a wide range of top shapes and sizes



Arundel Base

Available to suit any size top in coffee, dining and bar heights



Farmhouse Base

Available to suit any size top in circular, square and rectangular



Nuthurst Regular Pedestal Base

Available in any finish



Nuthurst Large Pedestal Base

Available in any finish



Nuthurst Rectangular Base

Available in any finish

The Nuthurst is also available as a Bar High Base



Horsham Pedestal Base

Available as regular, large and bar in any finish



Horsham Rectangular Base

Available in any finish